Ladakh Skill Development Mission

User Manual for Candidate Module

INDEX

- 1) Introduction
- 2) Candidate Portal
 - a) Register Process
 - b) Login Process
 - c) Forgot Password
- 3) Candidate after login
 - a) Candidate Dashboard
 - b) Learn a Skill
 - i) Select District
 - ii) Apply for the course of your choice
 - c) Job Openings
 - i) Job Descriptions and applications
 - d) Internships
 - i) Internship Descriptions and applications
 - e) Apprenticeships
 - i) Apprenticeships Descriptions and applications
 - f) My Batches
 - i) The batches you are enrolled into.
 - g) Training Material
 - i) Check for attachments
 - h) My Profile
 - i) Update Details

- (1)Candidate Details
- (2) Education and Experience Details
- (3)Contact Details
- (4)Bank Details
- (5)Interest Areas
- i) Raise Grievance
 - i) Raise any query
- j) Help
 - i) Contact Details in case of emergency
- k) Change Password
 - i) Change your default password
- l) Logout

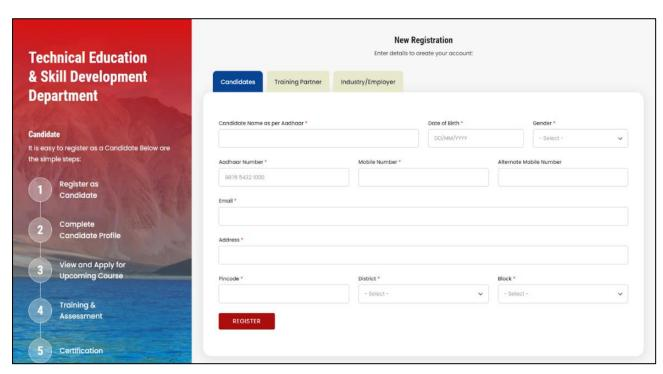
Introduction

Candidate Portal allows people of Ladakh to register for free training offered by Ladakh Skill
Development Mission. After registration, candidate must complete the profile and apply for ongoing course.

Candidate Portal

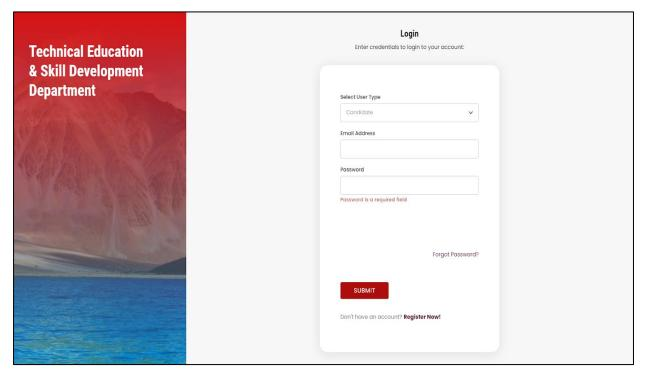
a. Register Process

- Here Candidate can register for Ladakh Skill Development Mission.
- Some Mandatory Fields:
 - i. Candidate Name as per Aadhaar
 - ii. Date of Birth
 - iii. Gender
 - iv. Aadhaar Number
 - v. Mobile Number
 - vi. Email
 - vii. Address
 - viii. Pincode
 - ix. District / Block
- After registering, your initial password would be mailed to your email address.



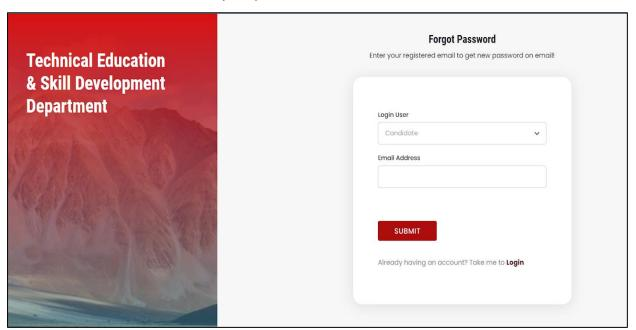
b. Login Process

- Once registered, use the password mailed to registered email address to login.
- Select candidate from "Select User Type"
- You are also required to fill the captcha.



c. Forgot Password

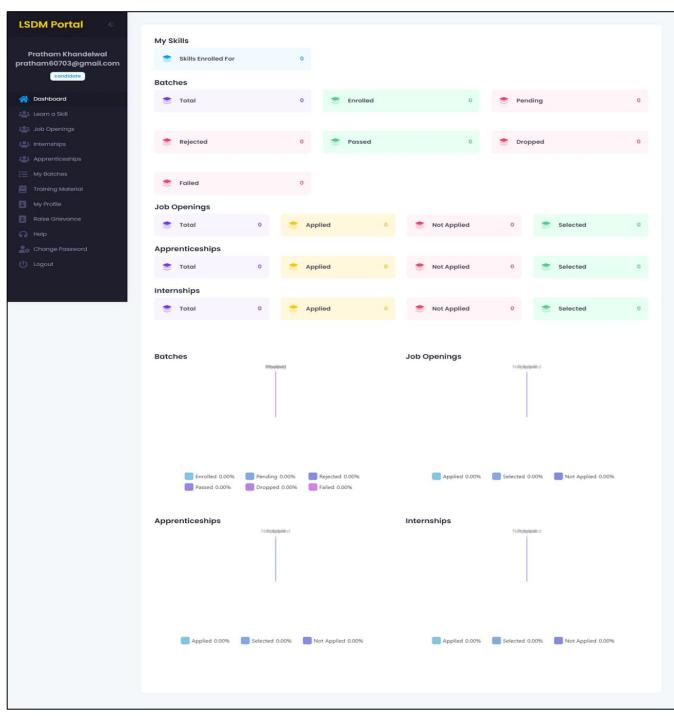
- You can change your password in case you forgot it.
- Enter your registered email address. A link would be mailed to you.
- Click on that link to further reset your password.



Candidate After Login

a. Candidate Dashboard

- After login, you will be redirected to your dashboard.
- Here you can view the following details:
 - i. Navigation Bar: For deep diving into the platform
 - ii. You're Skills: Courses you are enrolled in.
 - iii. Batches: Batches you are enrolled in and some pending request
 - iv. Job Opening/ Apprenticeships/ Internships: Applied and pending request



b. Learn a Skill

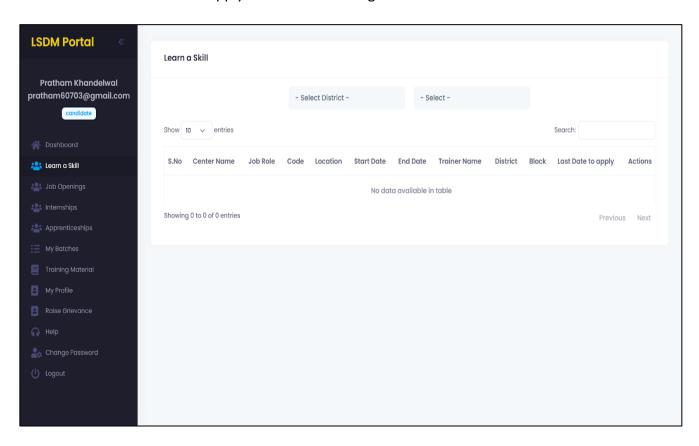
- Here you can apply for the courses from different fields and area of interest.
- These courses are catered towards you for making you learn a new skill.
- You can also search for any course of your liking.

i. Select a district

 You can select the district where you live, for enrolling yourself into the course nearest to your specific location.

ii. Apply for the course of choice

• Click on the apply button for enrolling into the course.

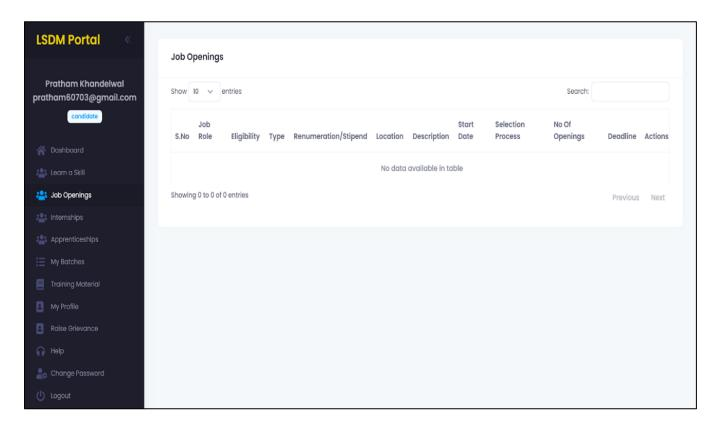


c. Job openings

i. Job Descriptions and Applications

- This section is developed to provide you with the opportunities to showcase you talent by applying into different jobs relevant to you profile.
- Companies keep on posting different job roles with their respected eligibility criteria.
- Companies also pay stipend, and provide information about the duration of the job.

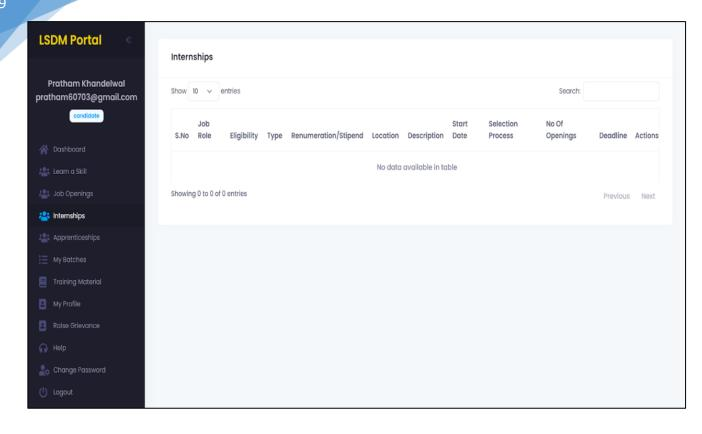
 Please fulfil the requirements way before the deadline. You can see the deadline on the portal itself.



d. Internships

i. Internships Descriptions and Applications

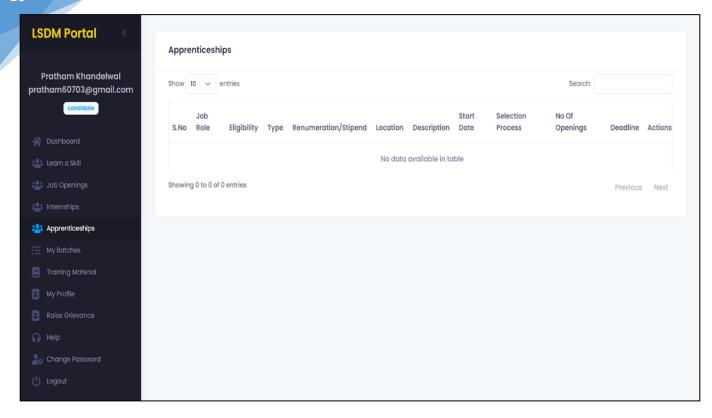
- This section is developed to provide you with the opportunities to showcase you talent by applying into different internships relevant to you profile.
- Companies keep on posting different internships roles with their respected eligibility criteria.
- Companies also pay stipend, and provide information about the duration of the job.
- Please fulfil the requirements way before the deadline. You can see the deadline on the portal itself



e. Apprenticeships

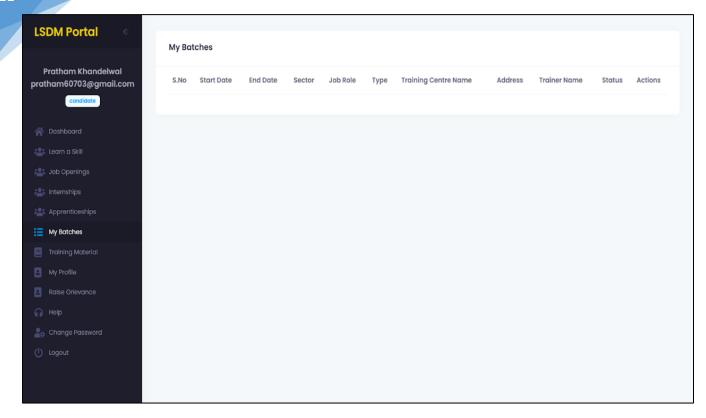
i. Apprenticeships Descriptions and Applications

- This section is developed to provide you with the opportunities to showcase you talent by applying into different jobs relevant to you profile.
- Companies keep on posting different apprenticeships roles with their respected eligibility criteria.
- Companies also pay stipend, and provide information about the duration of the job.
- Please fulfil the requirements way before the deadline. You can see the deadline on the portal itself



f. My Batches

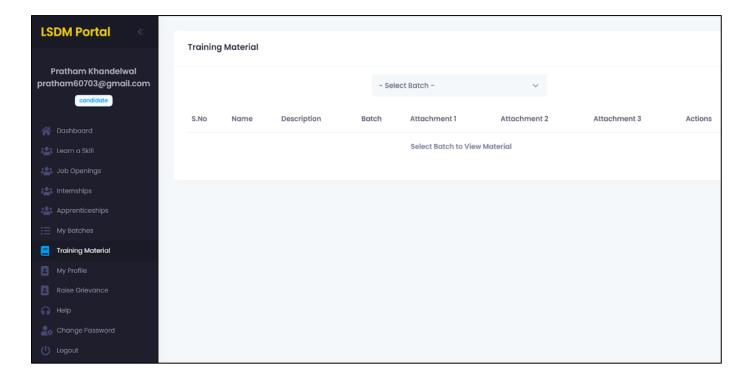
- i. The Batches you are enrolled
 - This section is designed to view your enrolled batch information provided by the respected Training Centre.
 - Following Details about the batch would be provided to you:
 - a. Batch Start/End Date
 - b. Sector/Job Role
 - c. Training Centre Name/Address
 - d. Trainer Name



g. Training Material

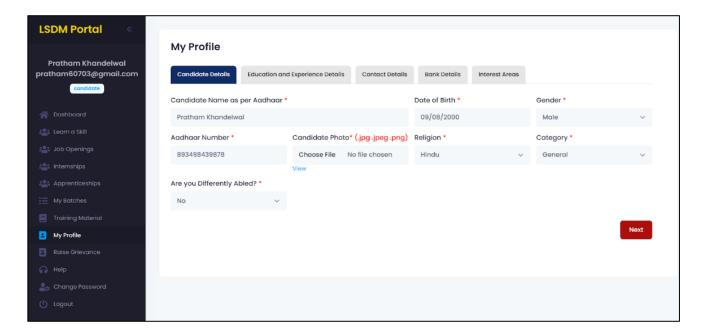
i. Check for attachments

 All the material provided by your training centre would be available here to download. Materials like: Notes, Assignments etc. shall be provided.

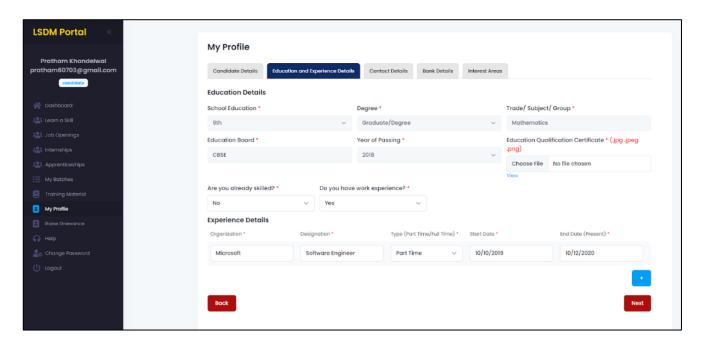


h. My Profile

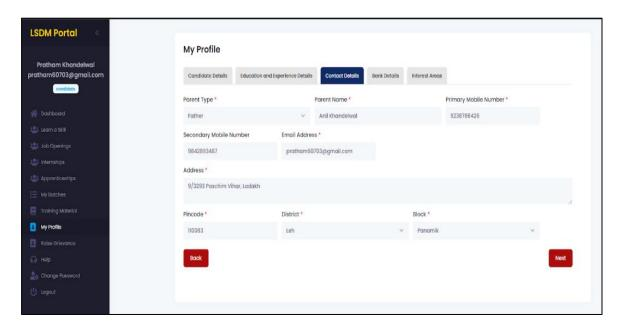
- Here you can update your personal details which you entered during registration.
 - i. Update Details
 - Candidate Details
 - Tab to change your personal details like: Aadhaar Information, Phone number etc.



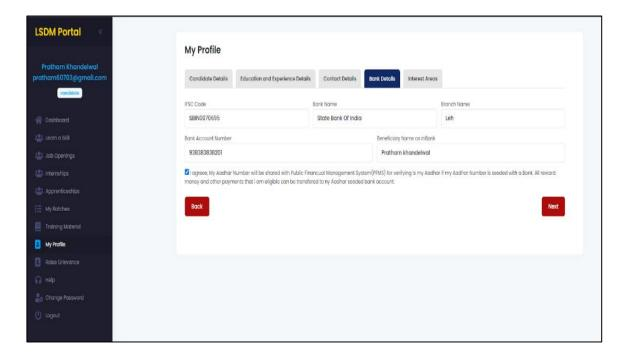
- Education and Experience Details
- Tab to change your education related details like: Degree, Year of passing,
 Experience etc.



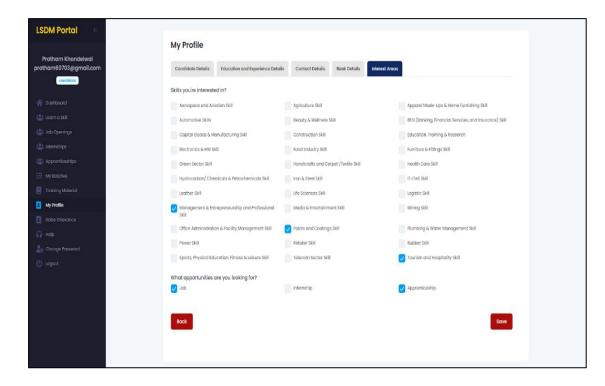
- Contact Details
- Tab to change your contact and address information.



- Bank Details
- Tab to change your bank details.



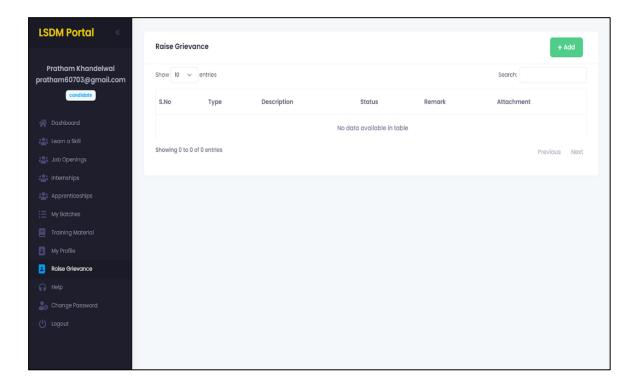
- Interest Areas
- Tab to change your interest areas.



i. Raise Grievances

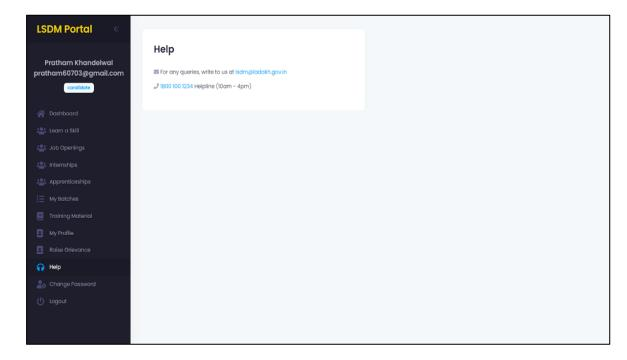
i. Raise any Query

- Any query related to your enrolled batch, job, internships or apprenticeships would be cleared here.
- You can raise any query and also check the status of response from here.
- This tab is specially designed to make the platform more independent and easier to use.



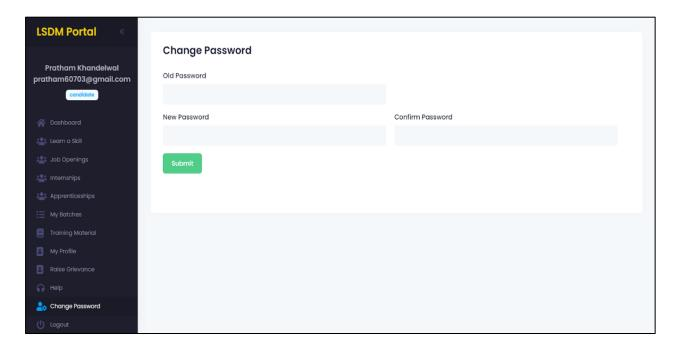
j. Help

- i. Contact details in case of emergency
 - If there is any problem related to the platform. You can contact the respected team from Ladakh Skill Development Mission to help solve your issue at earliest.
 - Contact details of the people from the organisation is provided.



k. Change Password

i. Change your default password



1. Logout

